#### Periodic disclosure for financial products referred to in Article 8, paragraphs 1, 2 and 2a, of Regulation (EU) 2019/2088 and Article 6, first paragraph, of Regulation (EU) 2020/852

Environmental and/or social characteristics

Sustainable

investment means an investment in an economic activity that contributes to an environmental or social objective, provided that the investment does not significantly harm any environmental or social objective and that the investee companies follow good governance practices. Product name:

----

Fidelity Funds - Global Technology Fund

social objective: %

The EU Taxonomy is a classification system laid down in Regulation (EU) 2020/852 establishing a list of environmentally sustainable economic activities. That Regulation does not

include a list of socially sustainable economic activities. Sustainable investments with an environmental objective might be aligned with the Taxonomy or not.



#### Sustainability

indicators measure how the environmental or social characteristics promoted by the financial product are attained.

Did this financial product have a sustainable investment objective ?							
•	• □	] Yes	•	×	] No		
	It made sustainable investments with an environmental objective:%		cha obj pro		romoted Environmental/Social (E/S) aracteristics and while it did not have as its ective a sustainable investment, it had a portion of 59.62% of sustainable estments		
		in economic activities that qualify as environmentally sustainable under the EU Taxonomy		X	with an environmental objective in economic activities that qualify as environmentally sustainable under the EU Taxonomy		
		in economic activities that do not qualify as environmentally sustainable under the EU Taxonomy		X	with an environmental objective in economic activities that do not qualify as environmentally sustainable under the EU Taxonomy		
				×	with a social objective		
	lt m	ade sustainable investments with a		lt pr	omoted E/S characteristics, but did not		


## To what extent were the environmental and/or social characteristics promoted by this financial product met?

make any sustainable investments

The fund met the environmental and social characteristics it promoted as defined in the SFDR precontractual disclosure for the period. The fund promoted environmental and social characteristics by investing in securities of issuers with favourable ESG characteristics. Favourable ESG characteristics were determined by reference to ESG ratings. ESG ratings considered environmental characteristics including carbon intensity, carbon emissions, energy, efficiency, water and waste management and biodiversity, as well as social characteristics including product safety, supply chain, health and safety and human rights. No reference benchmark was designated for the purpose of attaining the environmental and social characteristics promoted.

Where the fund invested in sustainable investments with social objectives, this contributed towards the socially focused SDG objectives as explained in the answer on the objectives of the sustainable investments below.

The following data has been compiled based on the last day of close of business quarterly data and averaged for the reference period. Classification of securities including Sector and Country are determined as at the last day of the reference period. This data includes all securities, excluding derivatives.



Legal entity identifier:

549300TVS03JI4WXGJ44

#### How did the sustainability indicators perform?

The performance of the sustainability indicators the fund used to measure the attainment of the environmental or social characteristics that it promoted were:

i) 94.44 % of the fund invested in securities of issuers with favourable ESG characteristics in accordance with Fidelity's Sustainable Investing Framework;

ii) in respect of its direct investments in corporate issuers, 0% of the fund invested in securities of issuers with exposure to the Exclusions (defined below);

iii) 59.62 % of the fund invested in sustainable investments;

iv) 46.28 % of the fund invested in sustainable investments with an environmental objective in economic activities (that do not qualify as environmentally sustainable under the EU Taxonomy); and

v) 13.25% of the fund invested in sustainable investments with a social objective.

The sustainability indicators of the fund were not subject to an assurance by auditors or a review by third parties.

#### ... and compared to previous periods?

The performance of the sustainability indicators the fund used to measure the attainment of the environmental or social characteristics that it promoted during the previous reporting period were:

i) 91.02% of the fund was invested in securities of issuers with favourable ESG characteristics in accordance with Fidelity's Sustainable Investing Framework;

ii) in respect of its direct investments, 0% of the fund was invested in securities of issuers with exposure to the Exclusions (as defined below);

iii) 54.4% of the fund was invested in sustainable investments;

iv) 38.57% of the fund was invested in sustainable investments with an environmental objective in economic activities (that do not qualify as environmentally sustainable under the EU Taxonomy); and

v) 15.6% of the fund invested in sustainable investments with a social objective.

The sustainability indicators of the fund were not subject to an assurance by auditors or a review by third parties.

## What were the objectives of the sustainable investments that the financial product partially made and how did the sustainable investment contribute to such objectives?

While it did not have as its objective a sustainable investment, it had a proportion of 59.62 % of sustainable investments. The sustainable investments had an environmental and social objective. The fund determined a sustainable investment as follows:

a) issuers that undertake economic activities that contribute to one or more of the environmental objectives set out in the EU Taxonomy and qualify as environmentally sustainable in accordance with EU Taxonomy. This contributed towards the climate change mitigation environmental EU Taxonomy objective; or

(b) issuers whereby the majority of their business activities (more than 50% of revenue) contributed to environmental or social objectives aligned with one or more of the United Nations Sustainable Development Goals ("SDGs"); or

(c) issuers which set a decarbonisation target consistent with a 1.5 degree warming scenario or lower (verified by the Science Based Target Initiative or a Fidelity Proprietary Climate Rating) which was considered to contribute to environmental objectives; provided they do no significant harm, meet minimum safeguards and good governance criteria.

The SDGs are a series of goals published by the United Nations which recognise that ending poverty and other deprivations must go hand-in-hand with improvements in health and education, economic growth, and a reduction in inequalities, all while tackling climate change and working to preserve the planet's oceans and forests. For further details see the UN website.

Environmental focused SDGs include clean water and sanitation; affordable and clean energy; responsible consumption and production; and climate action. Social focused SDGs include no poverty; zero hunger; economic growth and productive employment; industry, innovation and infrastructure; safe and sustainable cities and communities.

#### Principal adverse

impacts are the most significant negative impact of investment decisions on sustainability factors relating to environmental, social and employee matters, respect for human rights, anti-corruption and anti-bribery matters.



# How did the sustainable investments that the financial product partially made not cause significant harm to any environmental or social sustainable investment objective?

Sustainable investments were screened for involvement in activities that cause significant harm and controversies, assessed through a check that the issuer met minimum safeguards and standard that relate to principal adverse impacts (PAIs) as well as performance on PAI metrics. This Included: Norms-based screens - the screening out of securities identified under Fidelity's existing norms-based screens (as set out below); Activity-based screens - the screening out of issuers based on their participation in activities with significant negative impacts on society or the environment, including issuers that were considered to have a 'Very Severe' controversy using controversy screens, covering 1) environmental issues, 2) human rights and communities, 3) labour rights and supply chain, 4) customers, 5) governance; and PAI indicators - quantitative data (where available) on PAI indicators were used to evaluate whether an issuer was involved in activities that cause significant harm to any environmental or social objective.

### How were the indicators for adverse impacts on sustainability factors taken into account?

For sustainable investments, as set out above, Fidelity undertook a quantitative evaluation to identify issuers with challenging performance on PAI indicators, all mandatory and any relevant indicators for adverse impacts on sustainability factors as set out in Annex 1 of the EU SFDR Regulatory Technical Standards were taken into account (where data was available).

Issuers with a low overall score were ineligible to be 'sustainable investments' unless Fidelity's fundamental research determined that the issuer was not breaching "do no significant harm" requirements or was on the path to mitigate the adverse impacts through effective management or transition.

#### *Were sustainable investments aligned with the OECD Guidelines for Multinational Enterprises and the UN Guiding Principles on Business and Human Rights? Details:*

Norms-based screens were applied: Issuers identified as failing to behave in a way which meets their fundamental responsibilities in the areas of human rights, labour, environmental and anti-corruption as aligned with international norms including those set out by the OECD Guidelines for Multinational Enterprises and the UN Guiding Principles on Business and Human Rights, UN Global Compact (UNGC), ILO Standards International Labour Organisation (ILO) Conventions, were not considered sustainable investments.

The EU Taxonomy sets out a "do not significant harm" principle by which Taxonomy-aligned investments should not significantly harm EU Taxonomy objectives and is accompanied by specific Union criteria.

The "do no significant harm" principle applies only to those investments underlying the financial product that take into account the EU criteria for environmentally sustainable economic activities. The investments underlying the remaining portion of this financial product do not take into account the EU criteria for environmentally sustainable economic activities.

Any other sustainable investments must also not significantly harm any environmental or social objectives.





### How did this financial product consider principal adverse impacts on sustainability factors?

Principal adverse impacts on sustainability factors were considered through and incorporated into investment decisions through a variety of tools, including:

(i) Due Diligence - analysis of whether principle adverse impacts were material and negative.

(ii) ESG rating - Fidelity references ESG ratings which incorporate material principal adverse impacts such as carbon emissions, employee safety and bribery and corruption, water management. For sovereign issued securities, principal adverse impacts were considered through and incorporated into investment decisions using ratings which incorporate material principal adverse impacts such as carbon emissions, social violations and freedom of expression. (iii) Exclusions - We adopted a principles-based approach to ESG matters and as part of this we place companies which we regard as unsuitable investments on an Exclusion List, including but not limited to the following; a firm-wide exclusions list, that includes biological weapons, chemical weapons, the use of stock piling, production and transfer of anti-personnel mines, the treaty of non-proliferation of nuclear weapons and guidance from the UN, World Bank and other global authorities upholding ESG principles.

(iv) Engagement - Fidelity used engagement as a tool to better understand principal adverse impacts on sustainability factors and, in some circumstances, advocate for enhancing principal adverse impacts and sustainability metrics. Fidelity participated in relevant individual and collaborative engagements that target a number of principal adverse impacts (i.e. Climate Action 100+, Investors Against Slavery and Trafficking APAC).

(v) Voting - Fidelity's voting policy included explicit minimum standards for board gender diversity and engagement with climate change. Fidelity may also vote to enhance issuer performance on other indicators.

(vi) Quarterly reviews - discussion and review of principal adverse impacts through the fund's quarterly review process.

Fidelity takes into account specific indicators for each sustainability factor when considering whether investments have a principal adverse impact. These indicators are subject to data availability and may evolve with improving data quality and availability. The above exclusions and screens (the "Exclusions") may be updated from time to time. Please refer to this website for further information: <u>"Sustainable investing framework"</u>.





The list includes the investments constituting the greatest proportion of investments of the financial product during the reference period which is: 01/05/2023-30/04/2024

#### What were the top investments of this financial product?

Largest investments	Sector	% Assets	Country
Microsoft	Information Technology	5.2%	US
Apple	Information Technology	4.5%	US
Taiwan Semiconductor Manufacturing	Information Technology	4.46%	TW
Amazon.com	Consumer Discretionary	3.38%	US
Alphabet (A)	Information Technology	3.18%	US
Telefonaktiebolaget LM Ericsson (B)	Information Technology	2.97%	SE
QUALCOMM	Information Technology	2.77%	US
Texas Instruments	Information Technology	2.66%	US
SAP SE	Information Technology	2.34%	DE
Autodesk	Information Technology	2.21%	US
Rolls-Royce Holdings	Industrials	1.95%	GB
Alibaba Group Holding ADR	Consumer Discretionary	1.94%	CN
Fidelity National Information Servicesation Services	Financials	1.94%	US
Fidelity Institutional Liquidity Fund - A- ACC-USD	Open Ended Fund	1.89%	IE
NXP Semiconductors	Information Technology	1.62%	NL

The following data is a quarterly average of the following month end dates: July 31st 2023, October 31st 2023, January 31st 2024 and April 30th 2024. Classification of securities including Sector and Country are determined as at the last day of the reference period. This data includes all securities, excluding derivatives.

### What was the proportion of sustainability-related investments?

-7

Asset allocation

describes the share of investments in specific assets.

#### The fund invested 59.62 % in sustainable investments.

#### What was the asset allocation?

The fund invested in:

1. 94.44 % of its assets in securities of issuers with favourable ESG characteristics;

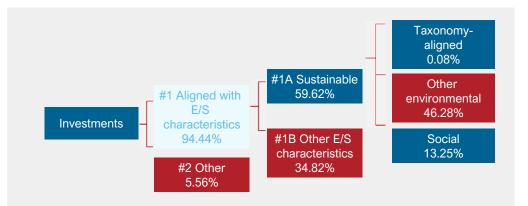
2. 59.62 % in sustainable investments of which 0.08 % have an environmental objective (which is aligned with the EU Taxonomy), 46.28 % have an environmental objective (which is not aligned with the EU Taxonomy) and 13.25 % have a social objective.

The Asset allocation for the prior reference period was as follows. The fund invested in:

1. 91.02% of its assets in securities of issuers with favourable ESG characteristics;

2. 54.4% in sustainable investments of which 0.22% have an environmental objective (which is aligned with the EU Taxonomy), 38.57% have an environmental objective (which is not aligned with the EU Taxonomy), and 15.6% have a social objective.





**#1 Aligned with E/S characteristics** includes the investments of the financial product used to attain the environmental or social characteristics promoted by the financial product.

**#2 Other** includes the remaining investments of the financial product which are neither aligned with the environmental or social characteristics, nor are qualified as sustainable investments.

The category #1 Aligned with E/S characteristics covers:

The sub-category **#1A Sustainable** covers environmentally and socially sustainable investments.

- The sub-category **#1B Other E/S characteristics** covers investments aligned with the environmental or social characteristics that do not qualify as sustainable investments.



Sector	Sub Sector	% of NAV
Communication Services	Media	2.74%
	Wireless Telecommunication Services	0.6%
Consumer Discretionary	Multiline Retail	6.3%
	Hotels Restaurants & Leisure	3.17%
	Media	2.02%
	Auto Components	0.37%
Consumer Staples	Food & Staples Retailing	0.13%
Energy	Energy Equipment & Services	1.57%
Financials	Diversified Financial Services	5.7%
Industrials	Electrical Equipment	2.57%
	Aerospace & Defence	1.87%
	Professional Services	1.53%
	Industrial Conglomerates	1.3%
	Machinery	0.49%
	Road & Rail	0.11%
Information Technology	Internet Software & Services	8.11%
	Computers & Peripherals	7.55%
	Communications Equipment	6.05%
	Electronic Equipment Instruments & Components	4.02%
	Semiconductor Equipment & Products	21.05%
	It Services	2.22%
	Software	16.87%
Open Ended Fund	Closed Ended Cash Fund	1.76%
Real Estate	Equity - Common Stock - Real Estate - Specialized	1.33%
	Equity - American Drs - Real Est Mgt & Dev - Real	0.41%

The following data is as at April 30th 2024. This data includes all securities, excluding derivatives. Due to data limitations, we are not able to disclose information on the proportion of investments on sectors and subsectors of the economy that derive revenues from exploration, mining, extraction, production, processing, storage, refining or distribution, including transportation, storage and trade, of fossil fuels.



include limitations on emissions and switching to fully renewable power or lowcarbon fuels by the end of 2035. For

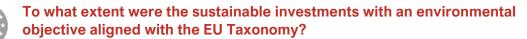
for fossil gas

nuclear energy, the

criteria include comprehensive safety and waste management rules.

#### **Enabling activities**

directly enable other activities to make a substantial contribution to an environmental objective.



The fund invested 0.08% in sustainable investments with an environmental objective aligned with the EU Taxonomy. This contributed towards the climate change mitigation economic objectives. The compliance of the investments of the fund with the EU Taxonomy was not subject to an assurance by auditors or a review by third parties. The taxonomy alignment of the underlying investments of the fund is measured by turnover.

#### Did the financial product invest in fossil gas and/or nuclear energy related activities complying with the EU Taxonomy<sup>1</sup>?

- □ Yes
  - □ In fossil gas
- 🗷 No

□ In nuclear energy



#### **Transitional activities**

are activities for which low-carbon alternatives are not yet available and among others have greenhouse gas emission levels corresponding to the best performance.

Taxonomy-aligned activities are expressed as a share of: -turnover reflecting the share of revenue from green activities of investee companies. - capital expenditure

(CapEx) showing the green investments made by investee companies, e.g. for a transition to a green

economy.

#### - operational


expenditure (OpEx) reflecting green operational activities of investee companies.



are sustainable investments with an environmental objective that **do not take into account the criteria** for environmentally sustainable economic activities under Regulation (EU) 2020/852



The two graphs below show in dark blue the percentage of investments that were aligned with the EU Taxonomy. As there is no appropriate methodology to determine the taxonomy-alignment of sovereign bonds<sup>\*</sup>, the first graph shows the Taxonomy alignment in relation to all the investments of the financial product including sovereign bonds, while the second graph shows the Taxonomy alignment only in relation to the investments of the financial product other than sovereign bonds.



\* For the purpose of these graphs, 'sovereign bonds' consist of all sovereign exposures.

The following data is a quarterly average of the following month end dates: July 31st 2023, October 31st 2023, January 31st 2024 and April 30th 2024. The EU taxonomy figures disclosed may differ due to differences in the calculation methodology applied.

### What was the share of investments made in transitional and enabling activities?

The share of the fund made in Enabling Activity: 0.00%; Transitional Activity: 0.01%, measured by Turnover.

### How did the percentage of investments that were aligned with the EU Taxonomy compare with previous reference periods?

Previous Reference Period Taxonomy - alignment of investments including sovereign bonds Turnover - 0.3% Opex - 0.4% Capex - 0.1% Taxonomy - alignment of investments excluding sovereign bonds Turnover - 0.3% Opex - 0.4% Capex - 0.1%

## What was the share of sustainable investments with an environmental objective not aligned with the EU Taxonomy?

The fund invested 46.28 % in sustainable investments with an environmental objective that were not aligned with the EU Taxonomy, as permitted and consistent with the investment policy and minimum percentages in its pre-contractual disclosures.

#### What was the share of socially sustainable investments?

The fund invested 13.25 % in sustainable investments with a social objective.



#### What investments were included under "#2 Other", what was their purpose and were there any minimum environmental or social safeguards?

The remaining investments of the fund were invested in assets aligned with the financial objective of the fund, cash and cash equivalents for liquidity purposes and derivatives used for investment and efficient portfolio management. As a minimum environmental and social safeguard, the fund adhered to the Exclusions.





#### What actions have been taken to meet the environmental and/or social characteristics during the reference period?

The fund took the following actions to meet the environmental or social characteristics:

- 1. The fund invested in securities of issuers with favourable ESG characteristics.
- 2. The fund made sustainable investments.
- 3. Quarterly Sustainability Review to discuss and review the fund's qualitative and quantitative environmental and social characteristics.
- 4. The fund has applied the Exclusions.



#### How did this financial product perform compared to the reference benchmark?

An Index has not been designated as a reference benchmark to determine whether this financial product is aligned with the environmental or social characteristics that it promotes.

How does the reference benchmark differ from a broad market index?

Not applicable

How did this financial product perform with regard to the sustainability indicators to determine the alignment of the reference benchmark with the environmental or social characteristics promoted?

Not applicable

How did this financial product perform compared with the reference benchmark? Not applicable

How did this financial product perform compared with the broad market index? Not applicable



#### Reference

benchmarks are indexes to measure whether the financial products attains the environmental or social characteristics that they promote.

